

ALUMINIUM RADIATORS







### GLOBAL provides a 10 year warranty from the production date

(stamped on the side of each sections) The conventional warranty grants the sole right to free replacement of the radiator which, due to defects originating from defects in material or wokmanship, is not fit for purpose or its ordinary intended use. Replacement radiators shall be delivered free of charge to the retailer who sold the radiator to the end customer or his installer.

The warranty is valid on the condition that the installation and the system to which the product is connected are performed by qualified/authorised personnel to top workmanship standards and in compliance with the regulations and requirements of the sector in force; it is also valid on the condition that there has been full compliance with warnings and instructions for proper installation, use and maintenance of the product indicated in the technical documentation under the paragraph entitled correct installation, use and maintenance instructions, available and downloadable from the TECHNICAL INFO section on the globalradiatori.it website. The warranty is regulated by further conditions indicated in the technical catalogue and the CONVENTIONAL WARRANTY section on the globalradiatori.it website.

model	dimensions mm				l Ø	dry weight	water	heat output EN 442			
	A overall height	B width	C depth	D pipe centres	connection	approx. Kg	content litres	ΔT 50°C	ΔT 30°C	exponent n	coefficient Km
								Watt	Watt	l	
MIX 800	890	80	95	800	1"	2,16	0,60	180	91	1,32575	1,00414
MIX 700	790	80	95	700	1"	2,02	0,54	161	82	1,32420	0,90443
MIX 600	690	80	95	600	1"	1,65	0,48	142	72	1,32266	0,80314
MIX 500	590	80	95	500	1"	1,61	0,40	123	63	1,32111	0,70003
MIX 350	440	80	95	350	1"	1,13	0,36	94	48	1,31878	0,54003
MIX 300	390	80	95	300	1"	1,00	0,33	82	43	1,28408	0,54198

<sup>\* 1</sup> Watt = 0,863 Kcal/h

The heat output is certified by the Institute of engineering *Politecnico* in Milano according to the norm EN 442.

# 05 EN 442

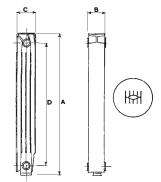


#### EXAMPLE FOR A DIFFERENT ΔT FROM ΔT 50°C

If you need to know a radiator heat output (P) with different  $\Delta T$  from  $\Delta t$  50°C, use the following characteristic equation: P=Km  $\cdot \Delta T^n$ Example for the Mix 600 model with  $\Delta T = 60$ °C  $\rightarrow$  P= 0,80314  $\cdot 60^{1,32266}$  = 181 Watt

#### EXAMPLE OF HEAT OUTPUT READINGS WITH DIFFERENT ΔT FROM ΔT 50°C

model	ΔT 20°C	ΔT 25°C	ΔT 30°C	ΔT 35°C	ΔT 40°C	ΔT 45°C	ΔT 50°C	ΔT 55°C	ΔT 60°C
MIX 800	53	72	91	112	134	156	180	204	229
MIX 700	48	64	82	100	120	140	161	182	205
MIX 600	42	57	72	89	106	123	142	161	181
MIX 500	37	49	63	77	92	107	123	139	156
MIX 350	28	38	48	59	70	82	94	107	120
MIX 300	25	34	43	52	62	72	82	93	104



The expected heat output is obtained by observing the distances specified below:

- ≥ cm 3 from the wall
- ≥ cm 10 from the floor
- ≥ cm 10 from the shelf or window-sills

In order to prevent the thermal expansion of the system from causing noise in correspondence with the heaters, it is advisable to use plastic brackets to support the radiators (items A004, A025, A027 or A029 in our catalogue).

#### CORRECT INSTALLATION, USE AND MAINTENANCE INSTRUCTIONS

- ▲ The Mix radiators can be used in all hot water or vapour heating installations up to 110°C with a working pressure up to 1600 K Pascal 16 bar.
- A They can be installed in systems with iron, copper or thermoplastic pipes.
- ▲ In order to protect the system from scaling and corrosion processes, which affect radiators, pipes and boilers, the INI-CTI 8065 Standard provides for the treatment of the filling water of the system, without distinguishing between aluminium, steel or cast iron.
- Among the various products to be added to the system in accordance with the abovemen tioned UNI Standard, there is a specific one for aluminium, an aliphatic film-forming polyamine marked under the name Cillit-HS 23 Combi in the quantity recommended by the manufacterer. However, it is useful to check the pH value of the water, which should preferably be between 6.5 and 8.
- It is recommended to install automatic air vent valves on each radiator.
- Avoid closing the radiator shut-off valves completely in order to allow any gas that may be inside the radiators to escape through the automatic air vent valve that is compulsory in every heating system, thus avoiding possible overpressure that could damage the radiators.
- ▲ If one or more batteries are to be excluded from the circuit, an automatic air vent must be fitted to each battery.
- For a good preservation of the paint, it is necessary that the radiators, before and after installation, are not kept in very humid environments (inside showers, in saunas, in Turkish baths, near swimming pools, etc.). If paint comes off at one point on the radiator, aluminium oxide con from and cause the paint to peel off completely. Do not use porous clay humidifiers.
- ▲ To clean the outside of the radiator, do not use abrasive or chemically corrosive/aggressive products of any kind, as the use of water and neutral detergents is sufficient and the operation must be carried out when the radiator is cold to preserve the original brillance of the paint over time.
- Do not place weights and/or objects on the radiators. Do not use radiators for any purpose other than as a heater (e.g.: as a bench/stand, ladder, to store furniture or objects).



## ACCESSORIES



ANGLE BRACKET A003 galvanized A004 white plastic



A025 170 mm whit expansion plug bracket white or

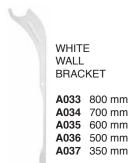




A027 universal brackets white blister pack (pair)



square brackets white blister pack (pair)





A015 white floor

fixing system



TOWEL RAILS A201 48 cm white A202 48 cm chrome A207 32 cm white **A208** 32 cm chrome



A010 RAL 9010 white or special colours spray can



A017 RAL 9010 white marker



REDUCER KIT WITH SILICONE GASKETS AND ADJUSTABLE VALVE A043 3/8" for 200/D radiators

- 800 mm - white or chrome

A046 1/2" for 200/D radiators - 800 mm - white, chrome, special colours

**A048** 3/4" for 200/D radiators - 800 mm - white or chrome



A007 1" plug gasket 1,50 mm 1" nipple gasket 1,00 mm 800A A021 silicone gasket for plugs and reducers



A009 1" nipple



Combi liquid

A018 Cillit HS 23



A079 hex key with lever **A080** hex key 500 mm A081 hex key 800 mm



1" BLIND PLUG OR REDUCER

A005 white galvanized A006

A020 white with silicone gasket



A013 1" float type air vent valve right or left



MANUAL AIR VENT VALVE

**A012** 1/8" A039 1/4" A040 3/8" A050 1/2"



A041 1/2" adjustable manual air vent valve - white



A042 1/2" automatic air vent valve - chrome



A038 1/2" adjustable manual air vent valve - chrome



A019 plug wrench



white glossy

**RAL 9010** 



white matt **RAL 9016** 



cod. 01 ivory glossy **RAL 1013** 



cod. 05 metallic matt beige



matt

quartz

cod. 06 cod. 07 metallic metallic matt



cod. 08 metallic matt silver grey

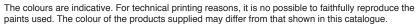


cod. 09 metallic matt rust



standard colour

**special colours** see the Colour Card



dark grey







